#### I Know My Father Lives – First Letter Actions

Combine the fun of a code with all the first letters of each word, then add in fun movement with actions for each matching first letter.

#### **How to Play:**

Pick which verse you'd like to work on. While you can do this for both verses, it will work better to focus on one verse.

Sing through I Know My Father lives first before introducing the activity.

Have a child come up front and blindly (or by choice) picks a letter card. Then, select an additional action idea either randomly or let them choose. Each time you sing a word with the starting letter (color coded to remember more easily) you'll do the action with each matching first letter!

Add one new action at a time, slowly adding to the complexity.

#### **Junior Primary Adaptation:**

For Junior Primary, you can simplify if the kids are struggling to keep up at all by keeping just 2-3 letters and actions at a time. You can replace the letter, or action, or both. For example, maybe switch clapping for "T" words with stomping for "T" words.

#### **Printing Guide:**

- Page 1 Lesson plan overview
- Page 2-4 Assortment of actions
- Page 5 Verse 1
- Page 6 Verse 2
- Page 7-8 Letter cards for verse 1 and 2
  - Verse 1: A, T, M, I, L
  - Verse 2: A, T, M, I, H, S, C
- Page 9-10 Verse 1 & 2 if taught together

#### **Extension Activities:**

- Pick one action at random, then try it through the song with one letter, then switch to the next letter, and then on through each of the letters. Then switch to a new action and repeat making your way through a variety of letters. This gives you lots of repetition and focus on the words.
- Skip singing the words from one selected letter or from all the letters currently with an action. Don't worry about the kids not singing the words, they're singing them in their head!
- Divide the actions with each to half the room. This will make it a bit of a competition between the two groups and will make it a little easier to focus on the 2-3 actions per group.
- Try singing double speed with actions!


# CLAP SKIP SING JUMP HIGH FIVE STOMP

## SPIN PAT STAND UP TOUCH TOE TURN LEFT

# TAP HEAD SHOUT DAB CROSS LEG FIST PUMP

## KMFL ALMI TSWTTM


HSMHTE BFTLHP TSWTTM ATMT ATMI


















## KMFL ALMI TSWTTM

HSMHTE BFTLHP TSWTTM ATMT ATMI



### **Permissions & Use Policy**

Thank you for downloading this printable. Your download grants license for the personal and church use of the individual purchaser. This license may also extend to other co-teachers, assistants, or others who may help and assist you in teaching this lesson. That means, you may purchase and print and utilize this printable as well as prepare this lesson as an activity for a substitute or with the help of an assistant. You may also share the printed resources with your immediate predecessor (the music leader who follows you) for use during the remainder of the current year's lesson plans.

Our digital files may not be further passed on, shared, distributed, or given out to any other individuals. In sharing the printed resources, the license does not continue to extend to those individuals for use beyond the continuation of use for which it was initially purchased for with a limited-use license.

Any additional music leaders, teachers, assistants, or other individuals who would like their own personal copy of the digital files and resources should obtain their own copy with license. Copies of all our resources can be found at www.PrimarySinging.com.

### **Copyright Protection**

Copying any part of this work, sharing digital copies, distributing by print beyond the use permissions, or any other form of releasing this file is a violation of copyright law. Additionally, it is a violation of copyright law adapt or modify and share this digital work as your own creation when sourced from another person's copyrighted work.

We do encourage, and appreciate, sharing the direct link to our original resources and files with those who may be interested. You can additionally share how you used and adapted the files for your own use to inspire others for how they might choose to use these files within the acceptable use policies.

### Help & Feedback

If you need any help or additional information on the acceptable use and policies of our digital files, you can reach out to us directly from the contact form or email address shared on our website <a href="www.PrimarySinging.com">www.PrimarySinging.com</a>.

We would love to hear ideas on how to improve and additional ideas for use of our printables! We welcome your feedback and experiences! You can also share your experiences using the hashtag **#PrimarySinging** on your favorite social media channels.

Thank you for your support!