Tell Me the Stories of Jesus Pick a Picture

How to Play:

- Sing through the song Tell Me the Stories of Jesus before introducing your activity.
- Post your "blanks" version of Tell Me the Stories of Jesus. You can write this out on the whiteboard or simply post the included printouts. Tell the kids they'll need to pay careful attention to the words, because you're going to need their help to find the right picture! Sing through the song again looking for participating singers.
- Call up one child to find the picture that would fit in the first blank space.
- Continue singing your way through the song and giving the kids turns to add a picture.

Extension Activities:

- Have the children sing ONLY the picture words once you've finished the activity.
- Sing only as far as the word blank you've found, then continue through the song like this until you have added all the pictures.

Senior & Combined Primary Idea:

For an activity better suited for younger children, try our Tell Me the Stories of Jesus - Pick a Picture activity.
For combined Primary groups, I would recommend starting with Eraser Pass with the older kids, and when only ONE word is left from the row, call up a Junior Primary child to add a picture from the Pick a Picture activity next to the word row! https://www.primarysinging.com/stories-jesus-eraser-pass/

me the

Of Jesus

 $\mathbf{10}$

things I would

him to tell

me if he were

. Scenes

by the _____,


tales of the

stories of


 $\mathbf{10}$


tell them

Tell me the stories of Jesus I love to hear, things I would ask him to tell me if he were here. Scenes by the wayside, tales of the sea, stories of **Iesus, tell them to me.**











Permissions & Use Policy

Thank you for downloading this printable. Your download grants license for the personal and church use of the individual purchaser. This license may also extend to other co-teachers, assistants, or others who may help and assist you in teaching this lesson. That means, you may purchase and print and utilize this printable as well as prepare this lesson as an activity for a substitute or with the help of an assistant. You may also share the printed resources with your immediate predecessor (the music leader who follows you) for use during the remainder of the current year's lesson plans.

Our digital files may not be further passed on, shared, distributed, or given out to any other individuals. In sharing the printed resources, the license does not continue to extend to those individuals for use beyond the continuation of use for which it was initially purchased for with a limited-use license.

Any additional music leaders, teachers, assistants, or other individuals who would like their own personal copy of the digital files and resources should obtain their own copy with license. Copies of all our resources can be found at <u>www.PrimarySinging.com</u>.

Copyright Protection

Copying any part of this work, sharing digital copies, distributing by print beyond the use permissions, or any other form of releasing this file is a violation of copyright law. Additionally, it is a violation of copyright law adapt or modify and share this digital work as your own creation when sourced from another person's copyrighted work.

We do encourage, and appreciate, sharing the direct link to our original resources and files with those who may be interested. You can additionally share how you used and adapted the files for your own use to inspire others for how they might choose to use these files within the acceptable use policies.

Help & Feedback

If you need any help or additional information on the acceptable use and policies of our digital files, you can reach out to us directly from the contact form or email address shared on our website <u>www.PrimarySinging.com</u>.

We would love to hear ideas on how to improve and additional ideas for use of our printables! We welcome your feedback and experiences! You can also share your experiences using the hashtag **#PrimarySinging** on your favorite social media channels.

Thank you for your support!

TITLE | This lesson plan was created by PrimarySInging.com and is protected material. Do not distribute.