I Will Be Valiant Picture Puzzle

This fun I Will Be Valiant picture puzzle is a great way to add in tons of repetition and a great visual that works with the words. Let the kids put the picture puzzles back together, then start to remove the words they know best!

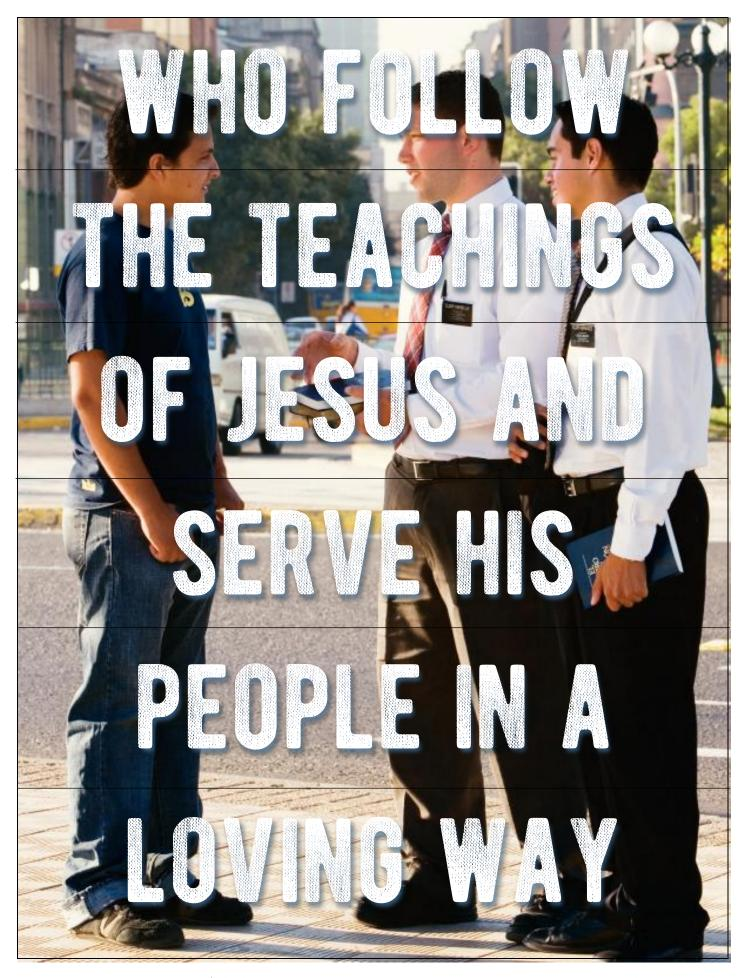
How to Play:

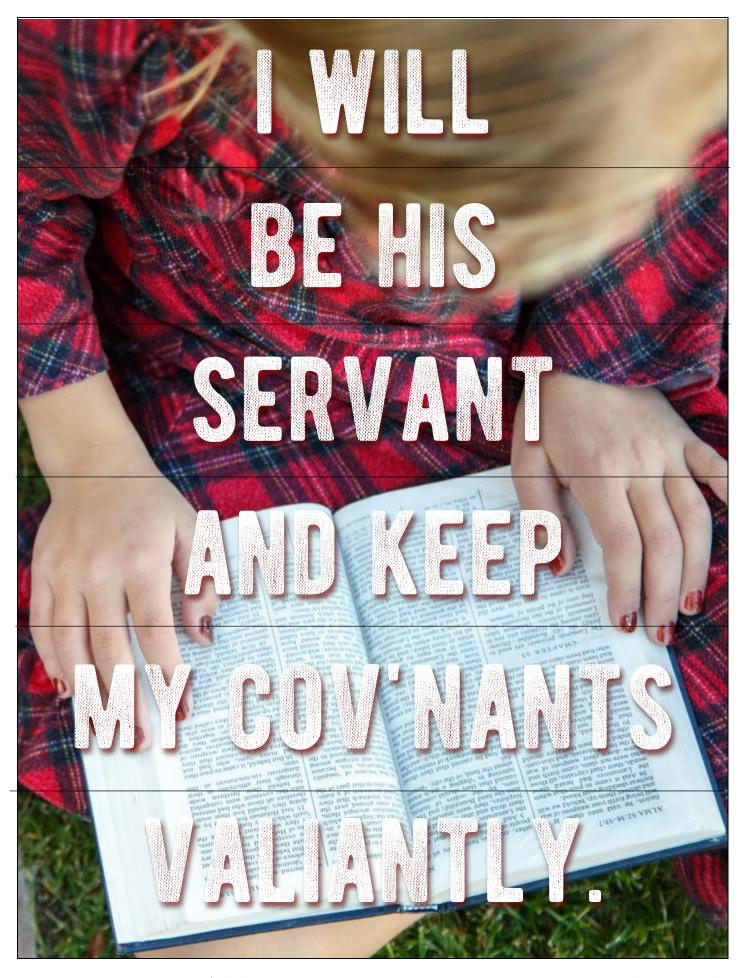
- Sing through I Will Be Valiant once before introducing this activity.
- Explain that you need some help putting your picture back together. They got all messed up! Who wants to be one of my "valiant servants" and help me?
- Have a volunteer come up and give them the pieces to the first puzzle. Can you unscramble the puzzle before we finish the song? Ready... Go!
- Use magnet tape on the back of the pieces and the kids can assemble the puzzle right up on the board! Or, just let them assemble on a small table or on the floor.
- Continue working your way through all 4 puzzles.
- Now, you can switch to removing puzzle pieces. Let's pick a piece to put away. Which one do you want to remove from each picture? Skip singing the missing words. They'll continue by singing them silently in their head while the music continues to help them stay on rhythm.

Extension Activities:

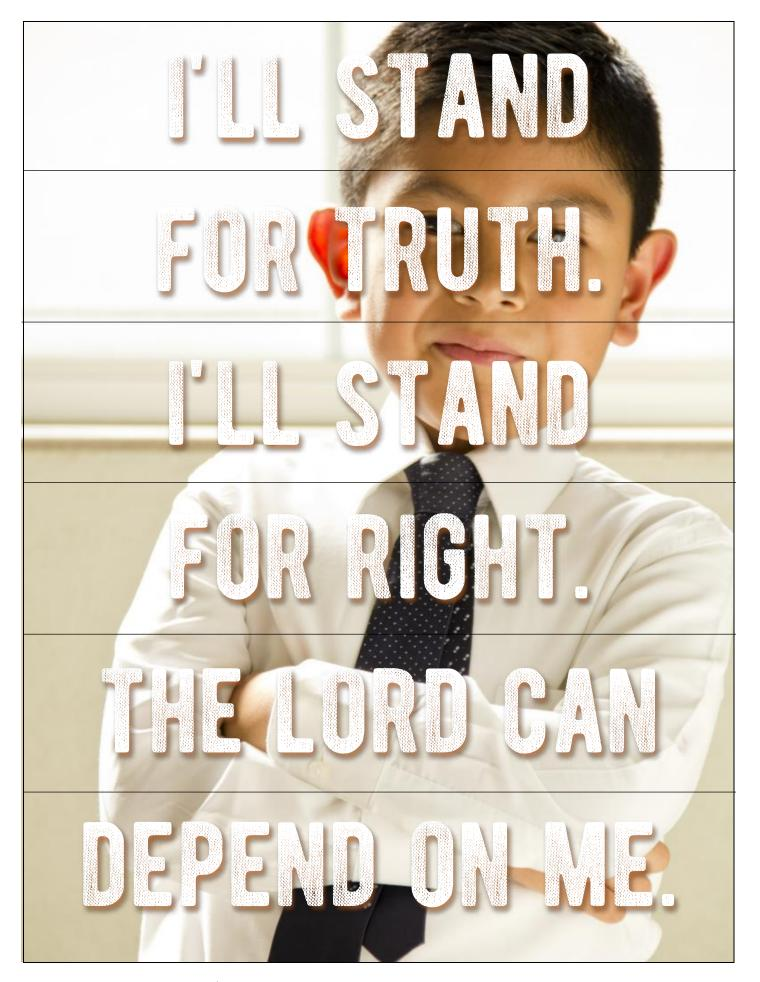
- Have 4 volunteers come up front and do all 4 puzzles at the same time.
- Put the 4 picture puzzles into individual envelopes and split your Primary into small groups. Let them rotate between the groups and unscramble each picture puzzle while you sing the song together. Then, have them sing just their completed picture puzzle line. You can point for which group to sing for your non-readers.
- Intermix all 4 puzzles and have the pieces scattered around the board or around the room. Can they sort by picture/color and then get the puzzles in order? This is a good one to challenge the oldest kids in Senior Primary.
- Sing only the missing (removed) words or hum the missing words instead!
- For variety, you could add one of our more than 110 ways to sing cards and pick a different one for each picture / colored words. That would be a new silly way to sing each 2 lines of the song.
- You can also break the room into 2 or 4 groups and have them sing every other line or assign them a specific picture to sing the words of!

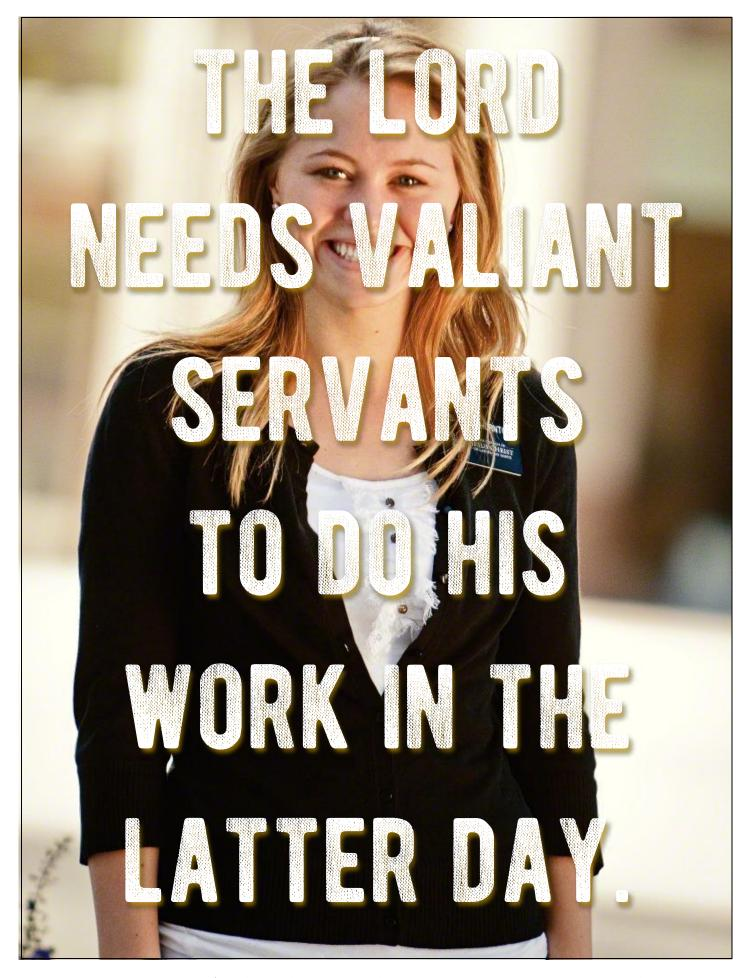


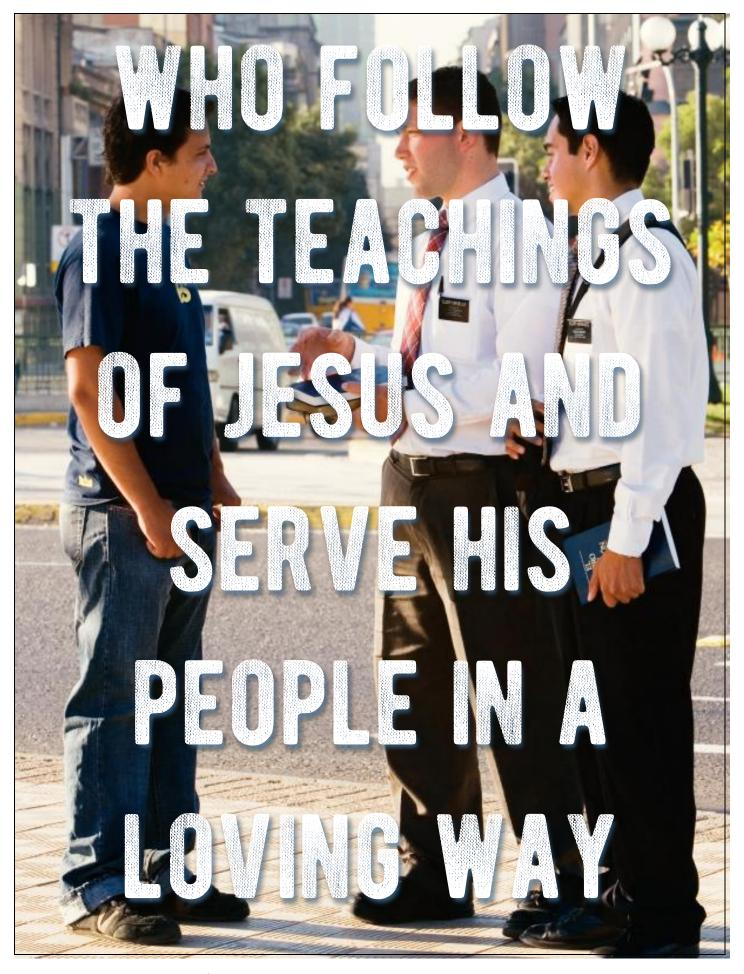


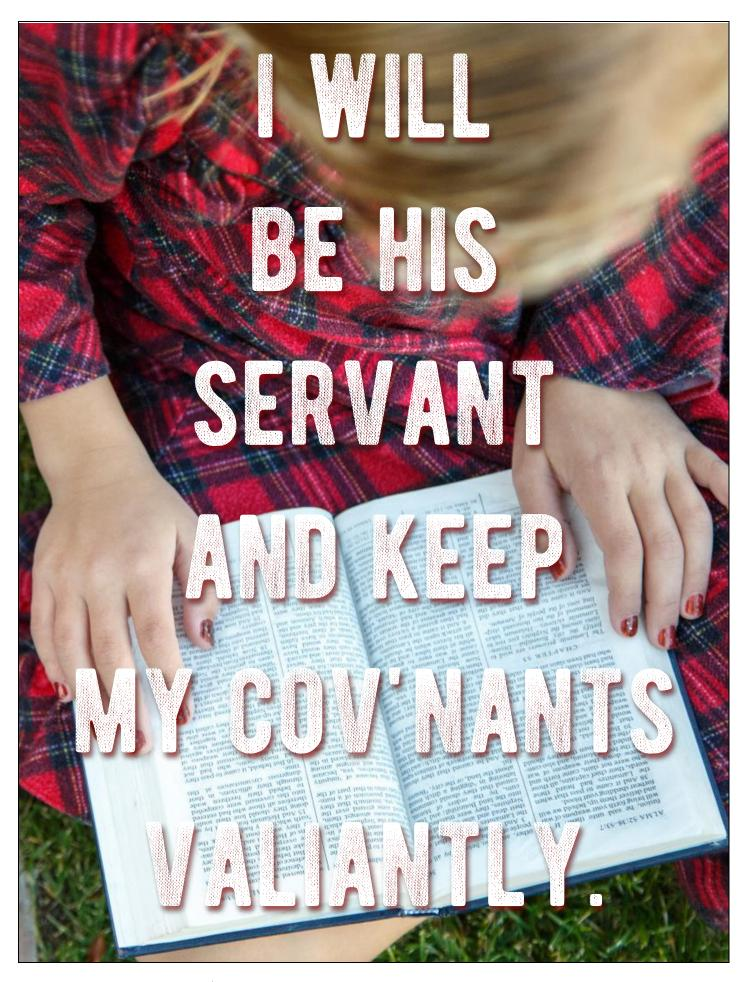


I WILL BE VALIANT PICTURE PUZZLE | This lesson plan was created by PrimarySInging.com and is protected material. Do not distribute.

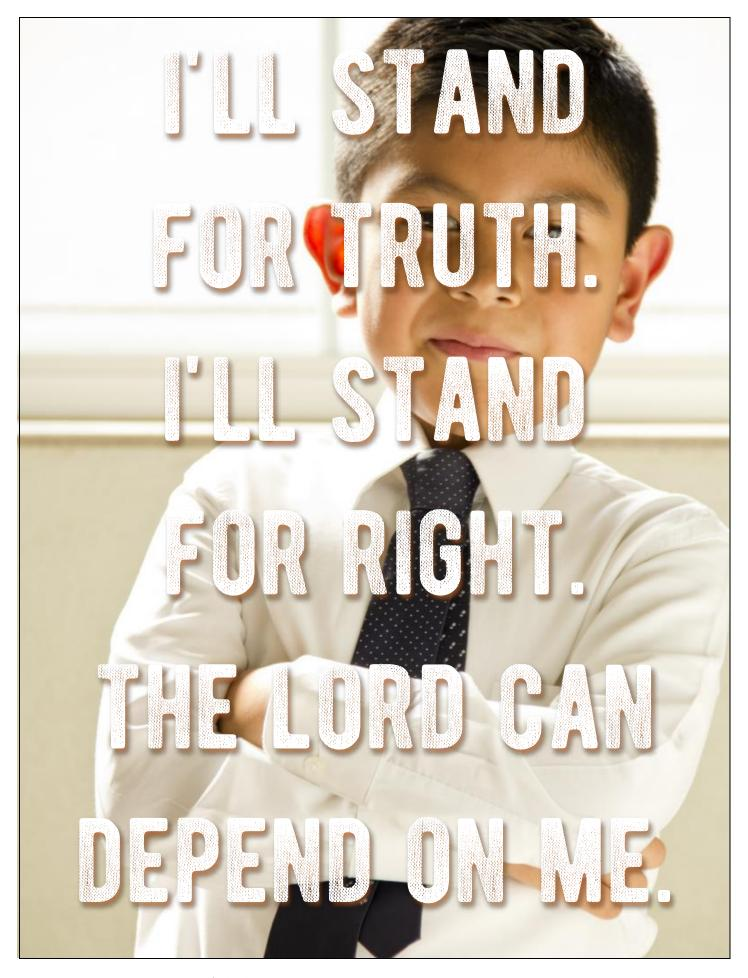








I WILL BE VALIANT PICTURE PUZZLE | This lesson plan was created by PrimarySInging.com and is protected material. Do not distribute.





Permissions & Use Policy

Thank you for downloading this printable. Your download grants license for the personal and church use of the individual purchaser. This license may also extend to other co-teachers, assistants, or others who may help and assist you in teaching this lesson. That means, you may purchase and print and utilize this printable as well as prepare this lesson as an activity for a substitute or with the help of an assistant. You may also share the printed resources with your immediate predecessor (the music leader who follows you) for use during the remainder of the current year's lesson plans.

Our digital files may not be further passed on, shared, distributed, or given out to any other individuals. In sharing the printed resources, the license does not continue to extend to those individuals for use beyond the continuation of use for which it was initially purchased for with a limited-use license.

Any additional music leaders, teachers, assistants, or other individuals who would like their own personal copy of the digital files and resources should obtain their own copy with license. Copies of all our resources can be found at www.PrimarySinging.com.

Copyright Protection

Copying any part of this work, sharing digital copies, distributing by print beyond the use permissions, or any other form of releasing this file is a violation of copyright law. Additionally, it is a violation of copyright law adapt or modify and share this digital work as your own creation when sourced from another person's copyrighted work.

We do encourage, and appreciate, sharing the direct link to our original resources and files with those who may be interested. You can additionally share how you used and adapted the files for your own use to inspire others for how they might choose to use these files within the acceptable use policies.

Help & Feedback

If you need any help or additional information on the acceptable use and policies of our digital files, you can reach out to us directly from the contact form or email address shared on our website www.PrimarySinging.com.

We would love to hear ideas on how to improve and additional ideas for use of our printables! We welcome your feedback and experiences! You can also share your experiences using the hashtag **#PrimarySinging** on your favorite social media channels.

Thank you for your support!