I Will Walk with Jesus - Footprint Words

How to Play:

- Sing through I Will Walk with Jesus once, before introducing the activity.
- Put up the blank lyric word posters, and then scatter the footprints all around the rest of the white board. Scramble them up before you put them up on the board so you're not placing them up in order.
- Start to sing, and then pause, oh wait! We're missing something here! What comes next?
- Call up a child to find the correct word and add it to the poster.
- Start over from the beginning and sing through as far as you can adding additional footprints along the way. This will build in TONS of repetition and keep it engaging for the kids.
- **BONUS:** Can they find the title of the song in the footprints? (There are 2 extra footprints in the 1st verse and chorus footprints *1 in the color version).

Print Guide: I don't really recommend using this activity for all 3 verses, but you can pick and choose the verses you need and add the chorus as well if you'd like. Use this guide to print the pages you'll need:

*Black and White – Add 5 different colored pieces of printer paper then print with black ink. *Color – Print on white paper and use colored ink to print pre-colored footprints

- Verse 1: Pages 2-6 and footprints 11-15 (*black and white) or 16-18 (~color)
- Verse 1 and Chorus: Pages 2-10 and footprints 11-15 (*black/white) or 16-20 (~color)
- Chorus Only: Pages 7-10 and footprints 11-15 (*black and white) or 18-20 (~color)
- Verse 2: Pages 21-25 and footprints 26-30 (*black and white) or 20, 31, 32 (~color)
- Verse 3: Pages 35-38 and footprints 26-30 (*black and white) or 33-24 (~color)

Extension Activities:

- Hide the footprints under the children's chairs and have the kids sitting in those chairs come up when they think they have the correct word!
- Play as a competition game where you take turns with which side of the room tries to guess the next word. If they get it wrong, the other side gets a chance to steal the point!
- Add a fun action to do whenever you get to a footprint, such as:
 - Stomp
 - Quickly stand and sit back down
 - Take one step to the right (top foot) then one step to the left (bottom foot)
- When you've added all the footprints, skip singing the "feet" words. Now switch and ONLY sing the feet words. Split the room and have one side sing the poster and one sing the feet.
- Remove the feet and feed them to a "song monster" as the kids learn the words!
- Use page 39 or 40 to add extra words that don't belong to up the challenge.

Jesus walked in

Jesus grew in

He showed

to God and

while in His

Jesus wants to

Jesus shows the

calling me to

and walk with Him

* As I walk with

to my home

He will

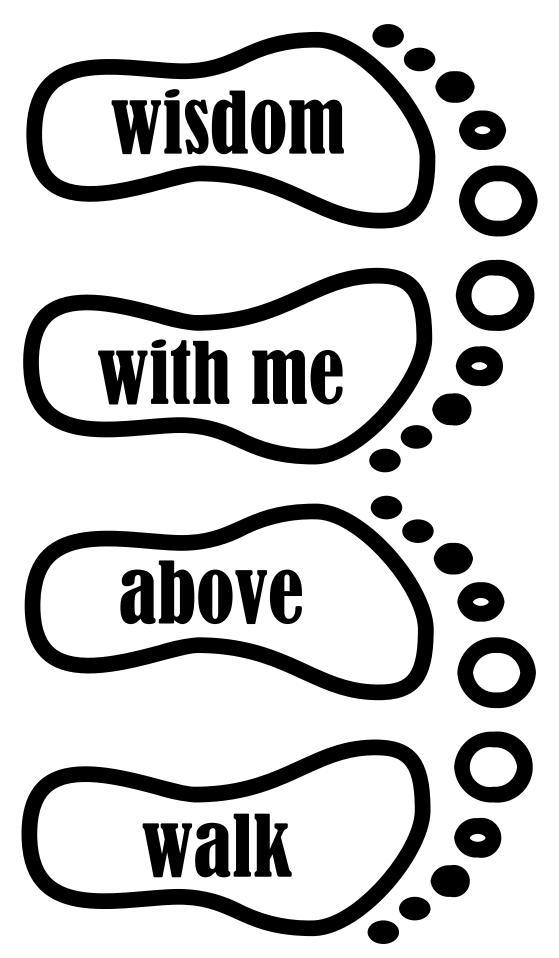
with His


and fill me with


change my heart


and help me

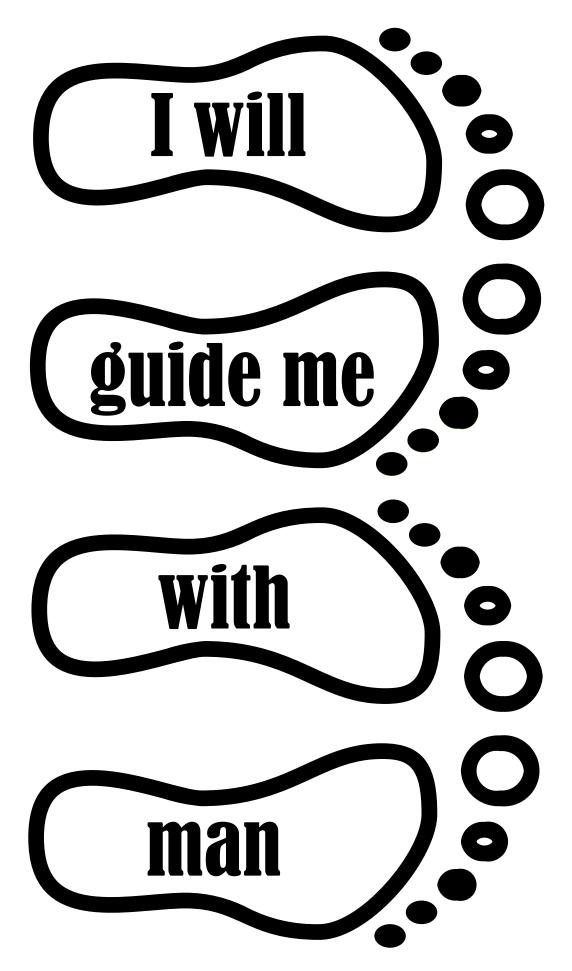
walk with Jesus and He will walk
















youth


guide me

Way

come







I can

like Jesus I will

each day

to walk His

and there to

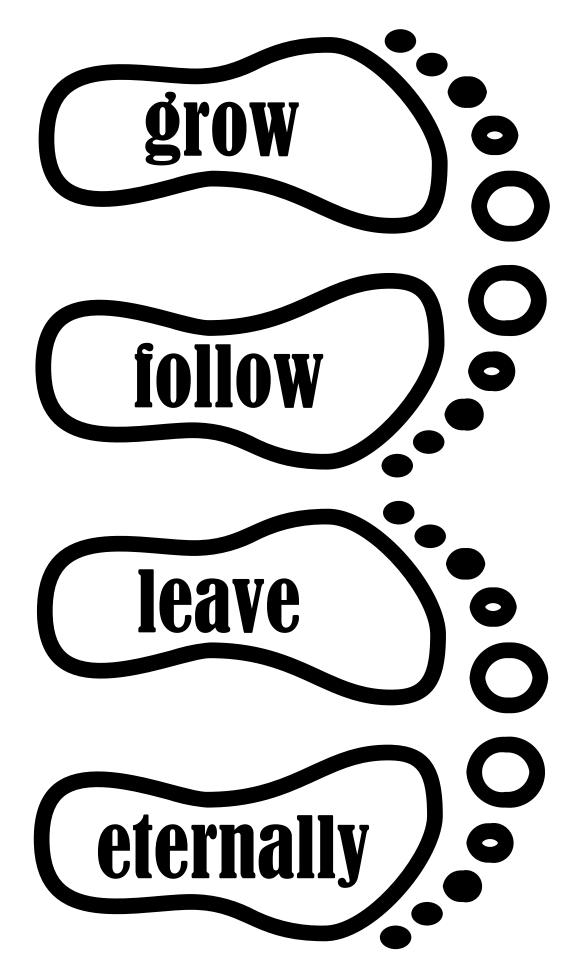
Standing by my

safe within His


Step by Step I'll


and His love I'll

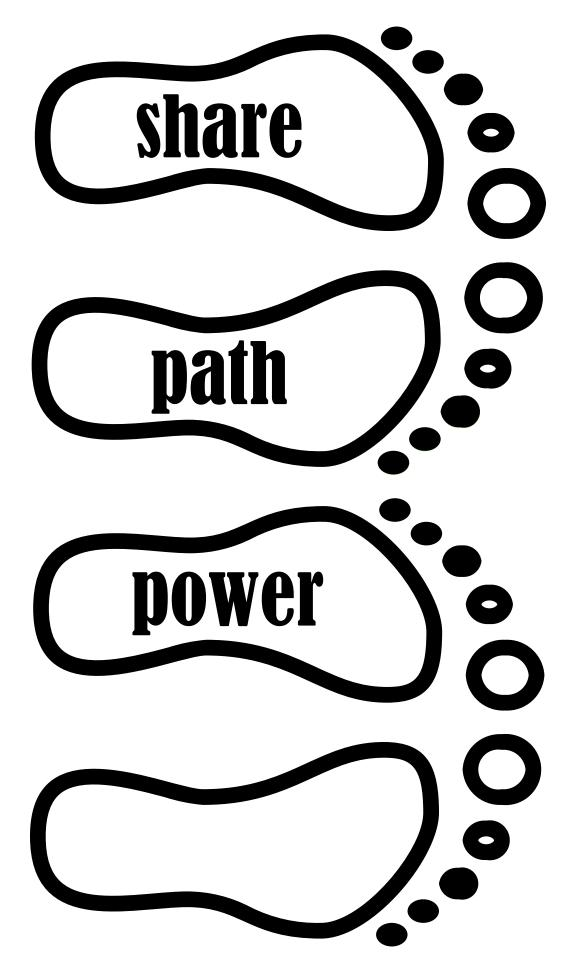


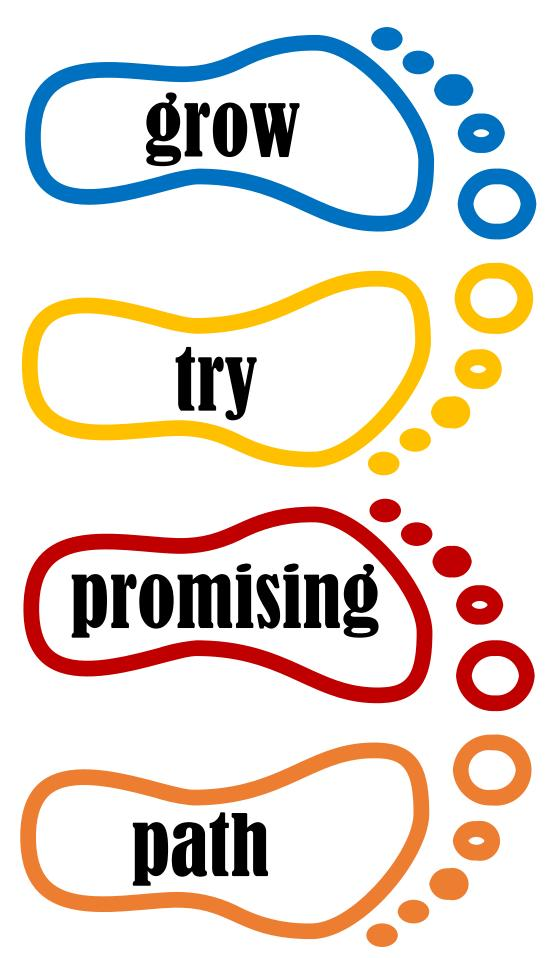













stay

Savior

care

follow





I Will

in Jesus I will hear

He will never

me even when

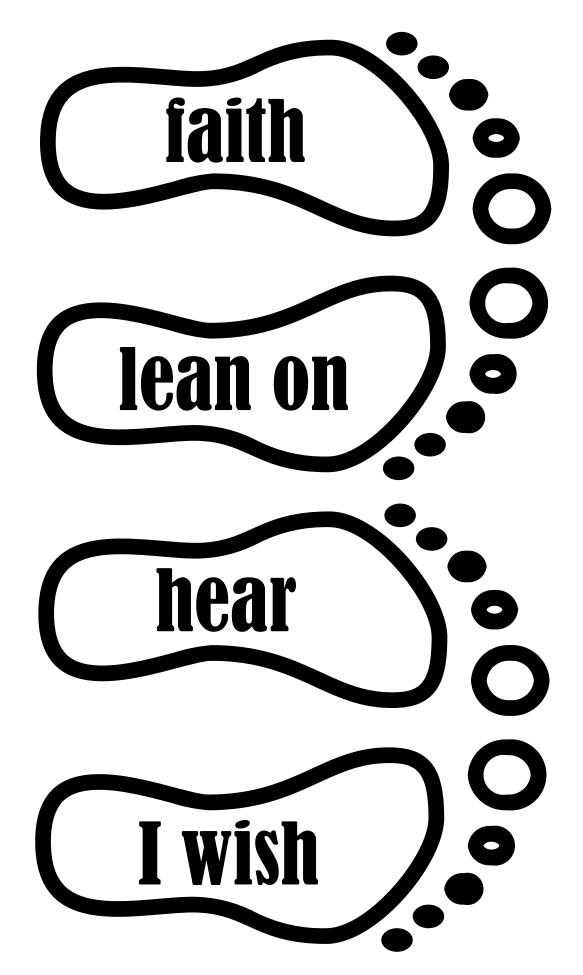
Jesus gives me

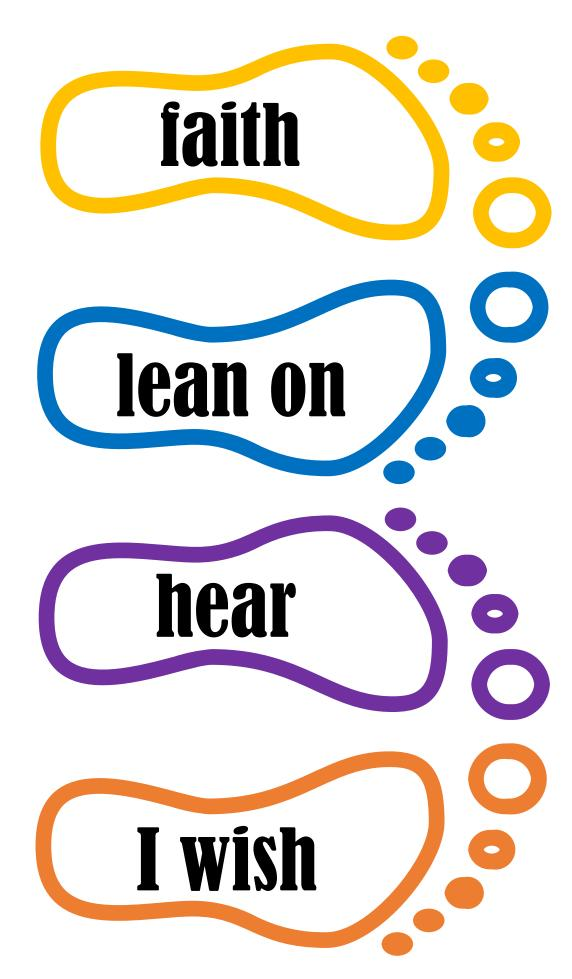
lifts and

me helping me

and grow









Permissions & Use Policy

Thank you for downloading this printable. Your download grants license for the personal and church use of the individual purchaser. This license may also extend to other co-teachers, assistants, or others who may help and assist you in teaching this lesson. That means, you may purchase and print and utilize this printable as well as prepare this lesson as an activity for a substitute or with the help of an assistant. You may also share the printed resources with your immediate predecessor (the music leader who follows you) for use during the remainder of the current year's lesson plans.

Our digital files may not be further passed on, shared, distributed, or given out to any other individuals. In sharing the printed resources, the license does not continue to extend to those individuals for use beyond the continuation of use for which it was initially purchased for with a limited-use license.

Any additional music leaders, teachers, assistants, or other individuals who would like their own personal copy of the digital files and resources should obtain their own copy with license. Copies of all our resources can be found at www.PrimarySinging.com.

Copyright Protection

Copying any part of this work, sharing digital copies, distributing by print beyond the use permissions, or any other form of releasing this file is a violation of copyright law. Additionally, it is a violation of copyright law adapt or modify and share this digital work as your own creation when sourced from another person's copyrighted work.

We do encourage, and appreciate, sharing the direct link to our original resources and files with those who may be interested. You can additionally share how you used and adapted the files for your own use to inspire others for how they might choose to use these files within the acceptable use policies.

Help & Feedback

If you need any help or additional information on the acceptable use and policies of our digital files, you can reach out to us directly from the contact form or email address shared on our website www.PrimarySinging.com.

We would love to hear ideas on how to improve and additional ideas for use of our printables! We welcome your feedback and experiences! You can also share your experiences using the hashtag **#PrimarySinging** on your favorite social media channels.

Thank you for your support!