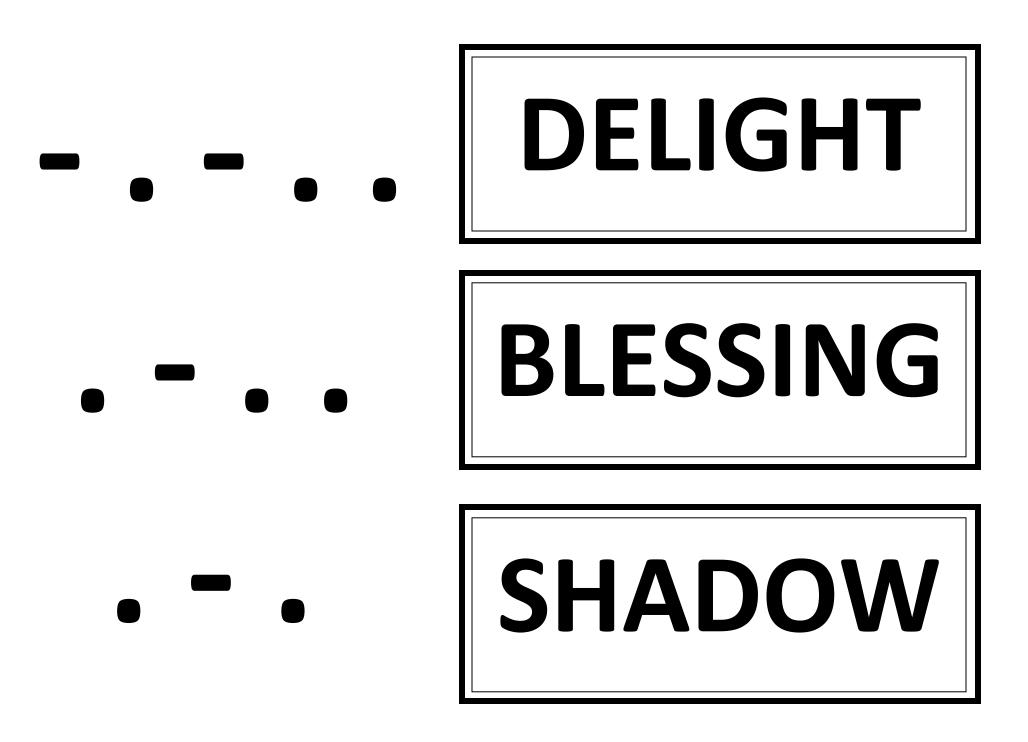
Redeemer of Israel – Dot Words

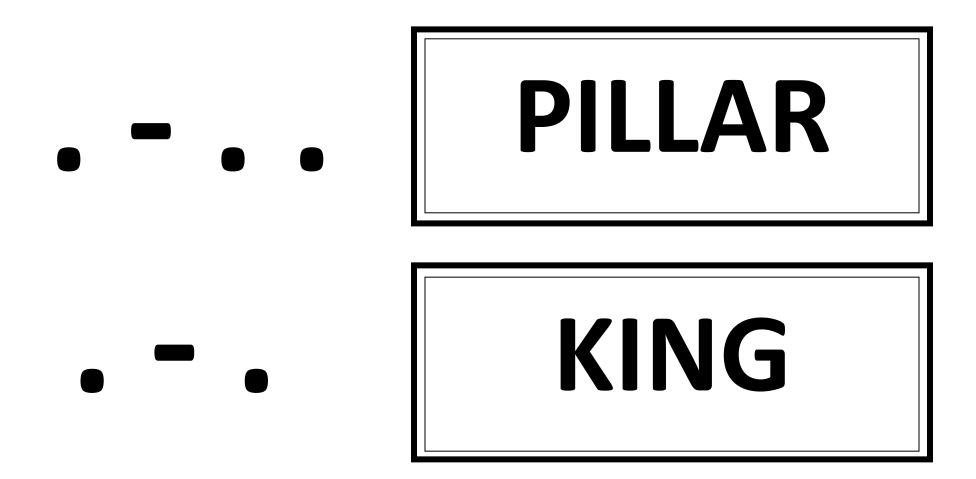
How to Play:

- Sing through Redeemer of Israel once, before introducing the activity.
- Post the 2-page poster with your choice of with or without the words filled in.
- Ask the children what they notice. What patterns do they see?
- Sing through the song again and have them look and see if they can find any patterns.
- Pass out the 6 words randomly to the class or post them on the board. Have the kids listen carefully and try to figure out where their word will go in the blanks. After each time through the song, add one of the missing words.
- The dots represent "small" filler words, and the dashes represents more significant words. Then fill in the square boxes with the main keywords of the song!

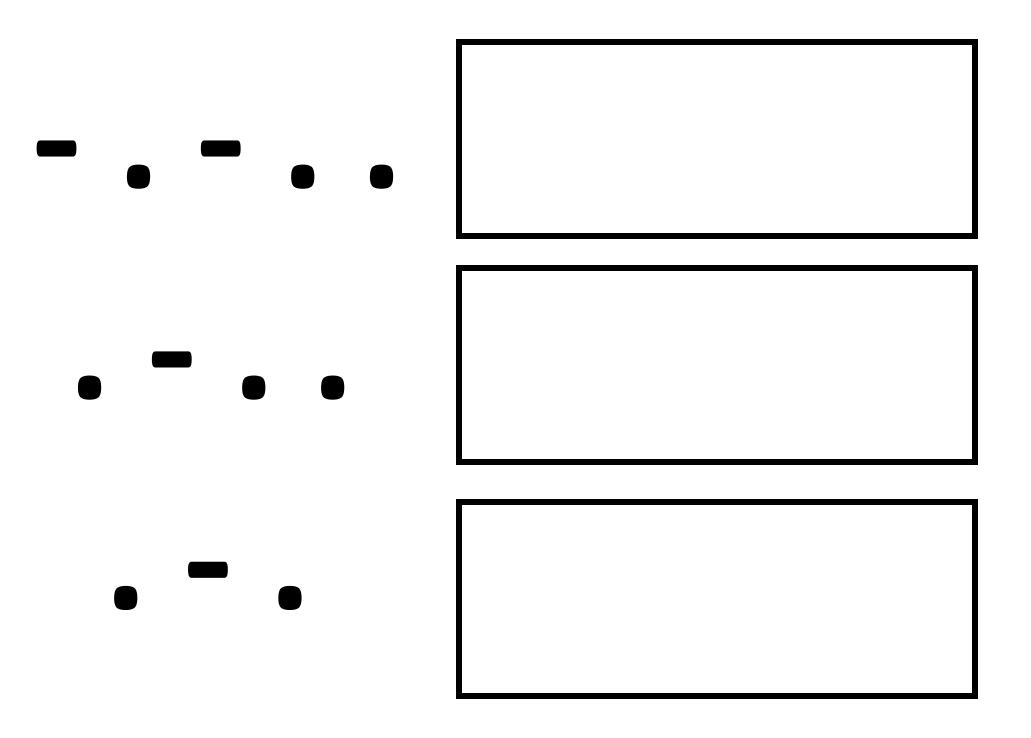
Extension Activities:

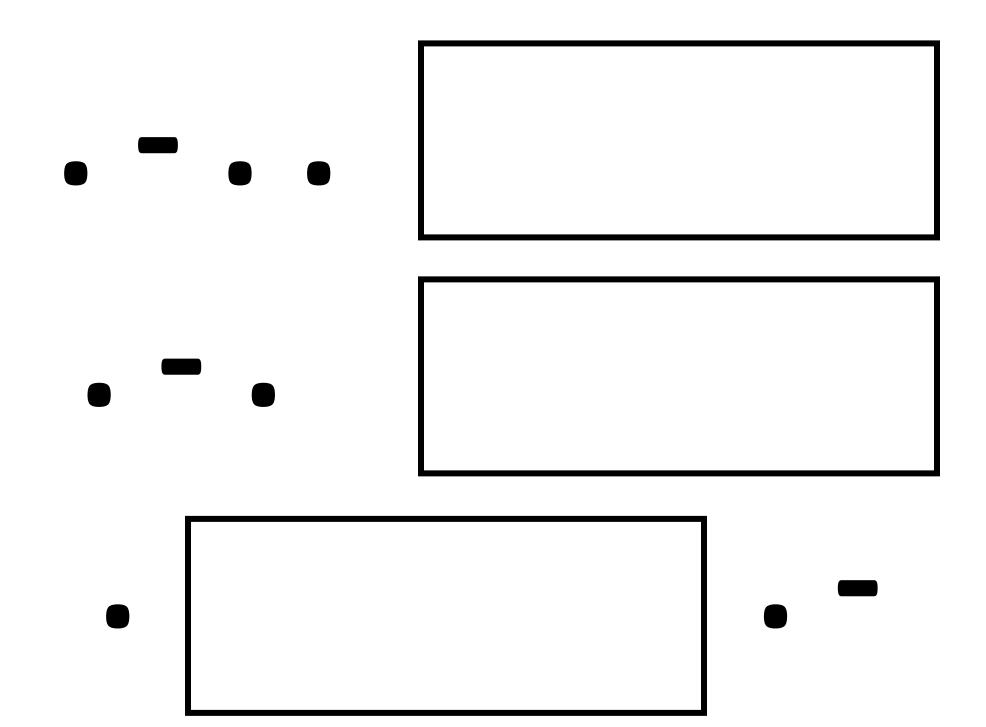
- Skip singing the keywords. Then switch, skip singing the other words and sing only the keywords.
- Clap on the dashes (-) and pat on the dots (.)
- Add a different unique action for each of the 6 keywords.
- Cut out each of the song lines (3 word strips per page) and mix them up on the board. Have the kids help get them back in the correct order.
- Have the kids write-in the missing word or draw a picture to represent it, instead of using the provided word bank.











DELIV'RER 20 BLESSING PILLAR **D Z X** SHAD



Permissions & Use Policy

Thank you for downloading this printable. Your download grants license for the personal and church use of the individual purchaser. This license may also extend to other co-teachers, assistants, or others who may help and assist you in teaching this lesson. That means, you may purchase and print and utilize this printable as well as prepare this lesson as an activity for a substitute or with the help of an assistant. You may also share the printed resources with your immediate predecessor (the music leader who follows you) for use during the remainder of the current year's lesson plans.

Our digital files may not be further passed on, shared, distributed, or given out to any other individuals. In sharing the printed resources, the license does not continue to extend to those individuals for use beyond the continuation of use for which it was initially purchased for with a limited-use license.

Any additional music leaders, teachers, assistants, or other individuals who would like their own personal copy of the digital files and resources should obtain their own copy with license. Copies of all our resources can be found at <u>www.PrimarySinging.com</u>.

Copyright Protection

Copying any part of this work, sharing digital copies, distributing by print beyond the use permissions, or any other form of releasing this file is a violation of copyright law. Additionally, it is a violation of copyright law adapt or modify and share this digital work as your own creation when sourced from another person's copyrighted work.

We do encourage, and appreciate, sharing the direct link to our original resources and files with those who may be interested. You can additionally share how you used and adapted the files for your own use to inspire others for how they might choose to use these files within the acceptable use policies.

Help & Feedback

If you need any help or additional information on the acceptable use and policies of our digital files, you can reach out to us directly from the contact form or email address shared on our website <u>www.PrimarySinging.com</u>.

We would love to hear ideas on how to improve and additional ideas for use of our printables! We welcome your feedback and experiences! You can also share your experiences using the hashtag **#PrimarySinging** on your favorite social media channels.

Thank you for your support!