### Let's Knockout Our Primary Songs

#### How to Play:


- Print out the song titles you will be teaching this year.
- Have two helpers come up to the front of the room. Each will randomly pick a song competitor. Let the kids know that you're trying to KNOCKOUT all of your songs. They will be able to knockout a song by singing it beautifully with strong clear voices and if it seems like they know the words well. The best song competitor gets to retire!
- Start round one by singing each of the songs back-to-back. Have the teachers and leaders (or just you) decide which song was sung the very BEST!
- If there was one song that was sung really beautiful and well, that song gets to retire! The goal is to retire all the songs so you can move onto fun new songs instead.
- If both songs blew you out of the water, you can call it a DOUBLE K.O. and retire both songs!
- If there is some room for improvement, call the round a TIE and have them compete again a little later after some more practice.
- Plan for this activity to take you 2-3 weeks. You might sing, for example, 8 songs the first round. Then your list will be down to 4 songs. Finally, you'll have 2 remaining songs to practice. You might get through your list of Program songs the first week and then plan a week or 2 to "strengthen" the songs that needed some work. Then, move to another week to knockout all the remaining songs!


For size reference to help you pick the best size for your Primary:


- The first set of Primary Song Titles averages font sizes 45-60pt, just depending on the font width and title length.
- The larger set of Primary song titles averages a font size of 90-110pt, again depending on the unique font and title.

#### **Alternate Activities:**

- Write in head-to-head competitors ahead of time on the posters and then work through each match. Then, continue working your way through all of the songs until the kids have mastered each one!
- Play best 2 out of 3 to add in even more repetition. You can make a note on the poster which song the kids sang the best, then come back to it later after some other songs to keep it fresh and interesting. Keep in mind this will add a lot more necessary time so plan accordingly and base it on the # of songs you'll need to review!
- Instead of randomly drawing one of the song titles, let your helpers pick their favorite song from the remaining options.
- Start with a 4-corner boxing challenge! Pick 4 songs to compete with one in each corner. The winner of this round advances to the final sing-off!







# PRIMARY **SONG** CHANPIONS

## I Know My CLOSE THE **Father Lives**

RT(LIT

Love One



## **KEEP THE** COMMANDMENTS

Seek the Lord Early

A Child's Prayer

I Love to See Jeach Me to Walk in the Light the Temple Follow the I WILL WALK WITH JESUS Prophet We Thank Thee O I HOPE THEY (ALL God for a Prophet ME ON A MISSION

( hoose to BUID Serve the lord AN ARK I Am a Child Help Me, of God Dear Father REDEEMER Our, Jime, OF TSRAFL to Shine

HE SENT HIS SON

Give, Said the Little Stream

SEARCH, PONDER AND PRAY When He Comes Again

Did Jesus Really Live Again?


I Will Be Valiant


9'm Trying to Families Can Be Be Like Jesus Together Forever My Redeemer THE HOLY Lives GHOST Kindness I Feel My Regins with Me Savior's Love

### evil of facult legged edf

## SEEK the IORD [ARUY

### AWAY IN A MANGER







# PRIMAR

# 



# PIONS



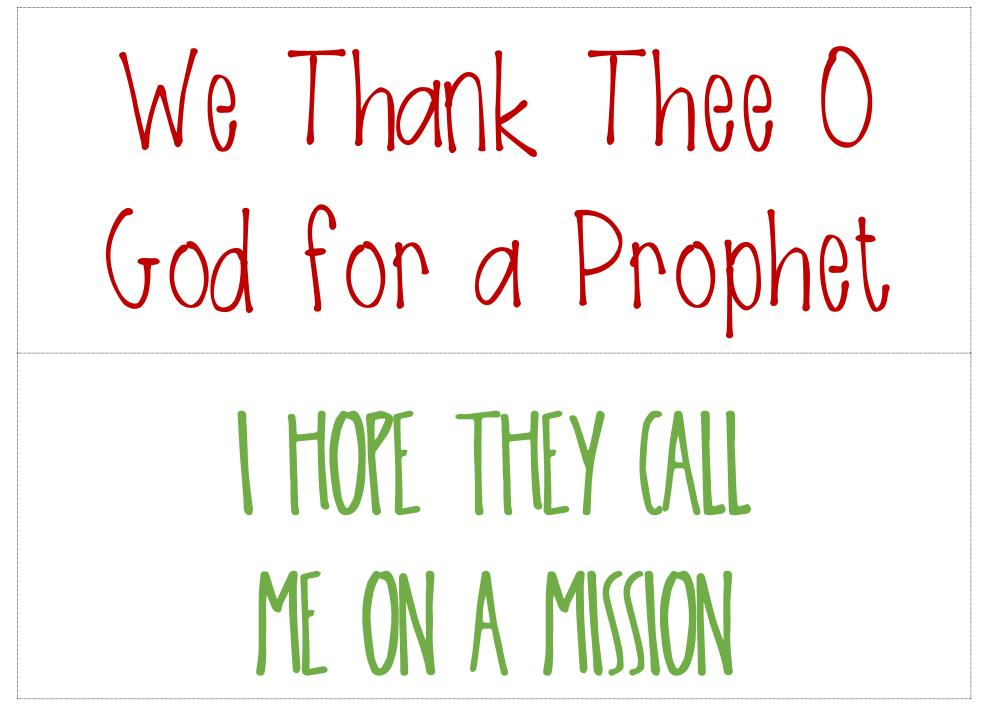






I Love to See the Temple Jeach Me to Walk in the Light





Choose to Serve the ord B(I)



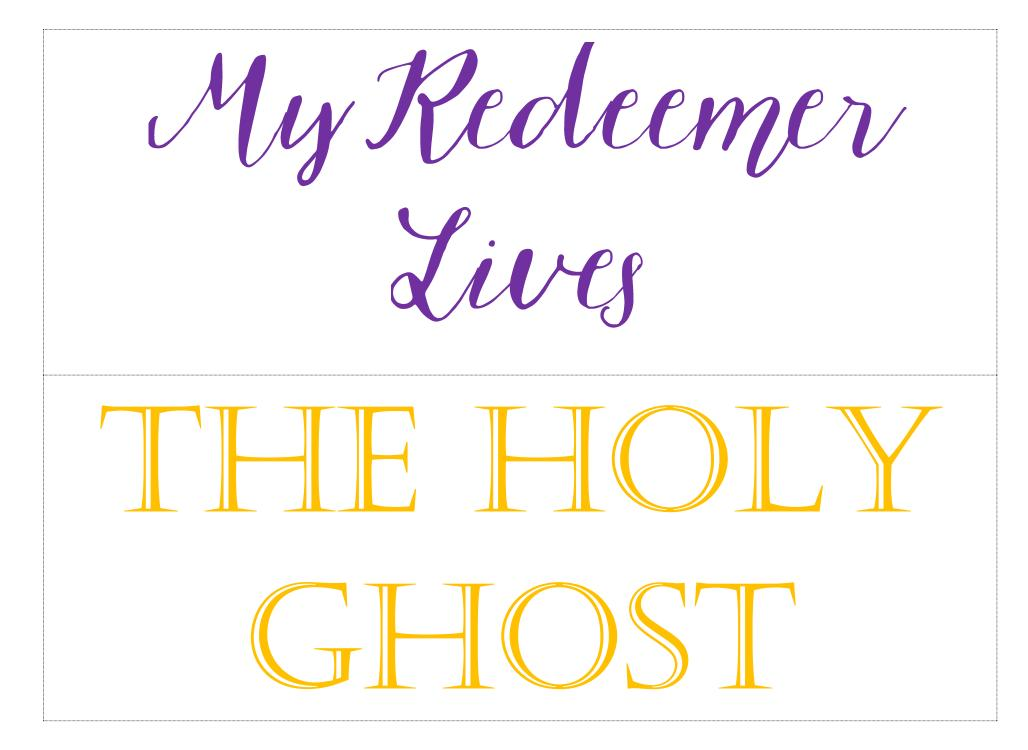




## Give, Said the Little Stream Did Jesus Really Live Again?



9m Trying to Be Like Jesus Families Can Be Together Forever







## AWAY IN A MANGER



### **Permissions & Use Policy**

Thank you for downloading this printable. Your download grants license for the personal and church use of the individual purchaser. This license may also extend to other co-teachers, assistants, or others who may help and assist you in teaching this lesson. That means, you may purchase and print and utilize this printable as well as prepare this lesson as an activity for a substitute or with the help of an assistant. You may also share the printed resources with your immediate predecessor (the music leader who follows you) for use during the remainder of the current year's lesson plans.

Our digital files may not be further passed on, shared, distributed, or given out to any other individuals. In sharing the printed resources, the license does not continue to extend to those individuals for use beyond the continuation of use for which it was initially purchased for with a limited-use license.

Any additional music leaders, teachers, assistants, or other individuals who would like their own personal copy of the digital files and resources should obtain their own copy with license. Copies of all our resources can be found at <u>www.PrimarySinging.com</u>.

### **Copyright Protection**

Copying any part of this work, sharing digital copies, distributing by print beyond the use permissions, or any other form of releasing this file is a violation of copyright law. Additionally, it is a violation of copyright law adapt or modify and share this digital work as your own creation when sourced from another person's copyrighted work.

We do encourage, and appreciate, sharing the direct link to our original resources and files with those who may be interested. You can additionally share how you used and adapted the files for your own use to inspire others for how they might choose to use these files within the acceptable use policies.

### Help & Feedback

If you need any help or additional information on the acceptable use and policies of our digital files, you can reach out to us directly from the contact form or email address shared on our website <u>www.PrimarySinging.com</u>.

We would love to hear ideas on how to improve and additional ideas for use of our printables! We welcome your feedback and experiences! You can also share your experiences using the hashtag **#PrimarySinging** on your favorite social media channels.

### Thank you for your support!