Choose to Serve the Lord Hero Names

How to Play:

- Sing through Choose to Serve the Lord once before introducing the activity. You can do this activity with just a specific verse or the entire song.
- Say wow so many heroes!! How many scripture hero names did you hear? (vs 1 = 4, vs 2 = 4, refrain = 5, total = 13).
- Let's see if we can put all the heroes in the right order. Pull out a bag with hero names or letters cut out and mixed up in the bag. Draw blanks up on the board for the letters or names in order. Stick with names for junior primary and you can try the letter challenge with Senior primary!

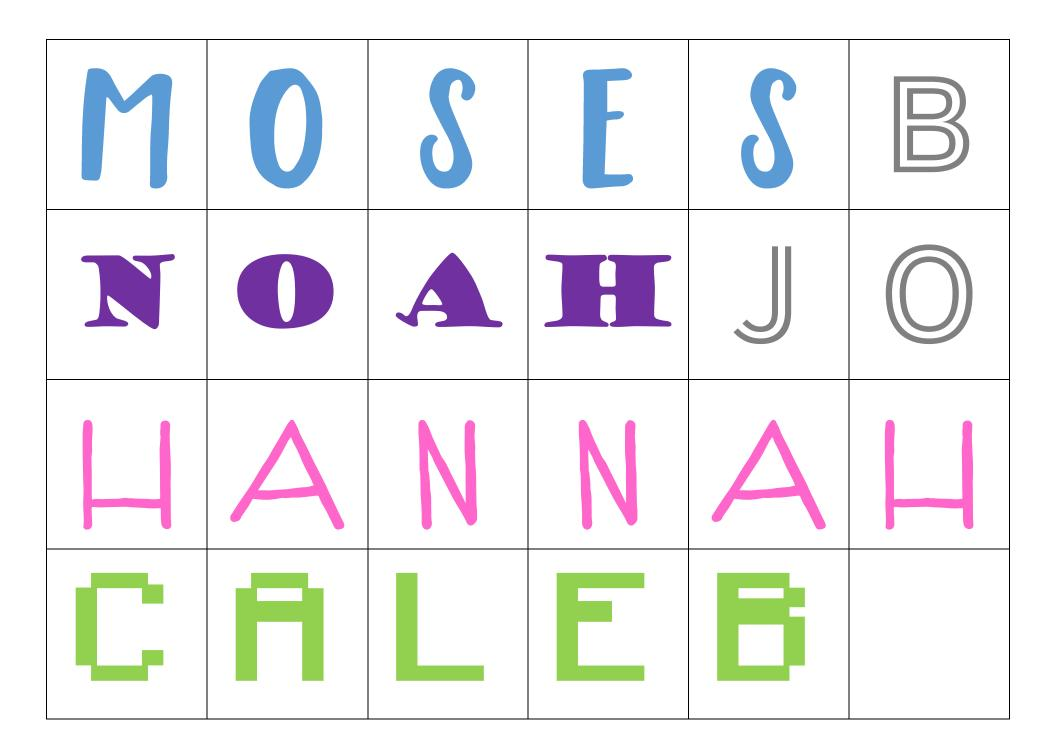
 Names: _	Letters:	0
_		
 _		
<u>-</u>		

- Let a child come up and pick out a name or 3-5 letters and try to put them in the correct order. Let's test that out and see if it looks right. Sing the song together again and check the order.
- Continue singing through the song and adding a name or additional letters after each time through the song.


Extension Activities:


- Add an action for each hero after you've added or completed their name! You can have the children help you come up with actions that match their line of the song. Such as stand or stomp for Esther (stand for right), flap angel wings for Elisha, pull out your sword for David, etc.
- Stand and then quickly sit back down each time you sing a hero name. Or stand and then sit alternating each time you sing a new hero name!
- Sing out the hero names extra loud. Now, try whisper singing the hero names.
- Split up the Primary into 2 groups. Alternate singing lines of the song with their hero! Now, switch and sing the opposite lines.


F	5		H	E	R
E				H	A
D	A	V			H
	8	8		R	A




		S	E		H
R	%		H		
	A				
		M	A	H	

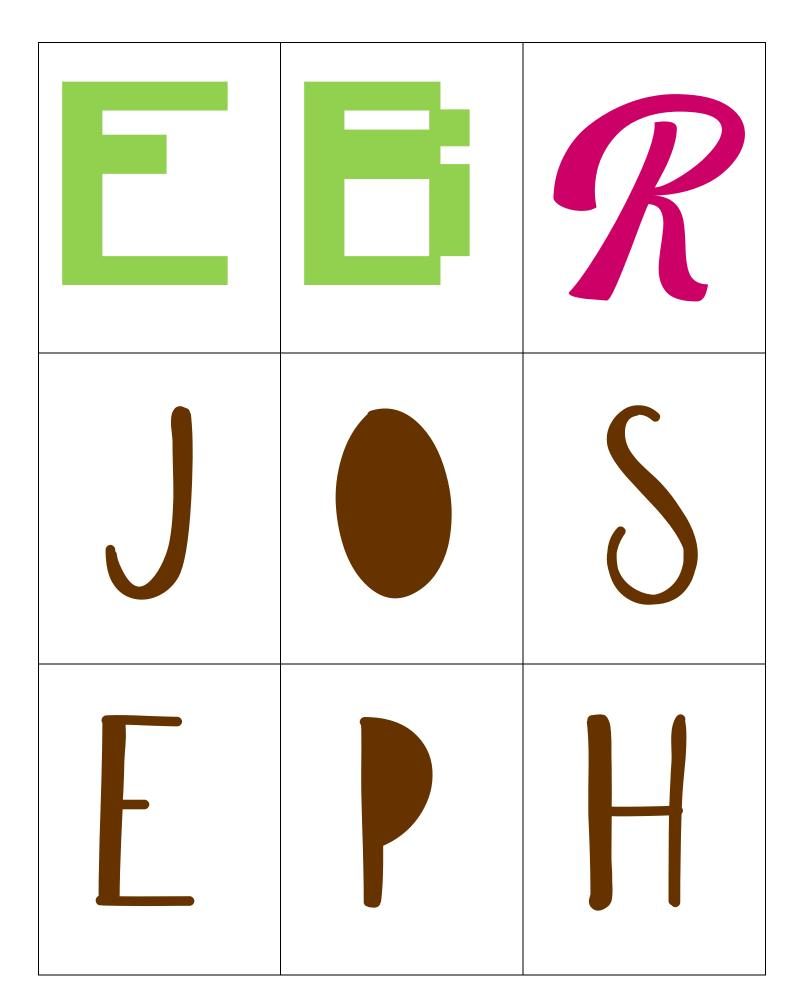















ESTHER

ELISHA

DAVID

DEBORAH

MOSES

NOAIH

HAMAH

CALEB

JOSEPH



DANIII

JONAH

ESTHER LJULIA

QEBORAH.

NOALH



НАМАН

JOSEPH

RUTH





Permissions & Use Policy

Thank you for downloading this printable. Your download grants license for the personal and church use of the individual purchaser. This license may also extend to other co-teachers, assistants, or others who may help and assist you in teaching this lesson. That means, you may purchase and print and utilize this printable as well as prepare this lesson as an activity for a substitute or with the help of an assistant. You may also share the printed resources with your immediate predecessor (the music leader who follows you) for use during the remainder of the current year's lesson plans.

Our digital files may not be further passed on, shared, distributed, or given out to any other individuals. In sharing the printed resources, the license does not continue to extend to those individuals for use beyond the continuation of use for which it was initially purchased for with a limited-use license.

Any additional music leaders, teachers, assistants, or other individuals who would like their own personal copy of the digital files and resources should obtain their own copy with license. Copies of all our resources can be found at www.PrimarySinging.com.

Copyright Protection

Copying any part of this work, sharing digital copies, distributing by print beyond the use permissions, or any other form of releasing this file is a violation of copyright law. Additionally, it is a violation of copyright law adapt or modify and share this digital work as your own creation when sourced from another person's copyrighted work.

We do encourage, and appreciate, sharing the direct link to our original resources and files with those who may be interested. You can additionally share how you used and adapted the files for your own use to inspire others for how they might choose to use these files within the acceptable use policies.

Help & Feedback

If you need any help or additional information on the acceptable use and policies of our digital files, you can reach out to us directly from the contact form or email address shared on our website www.PrimarySinging.com.

We would love to hear ideas on how to improve and additional ideas for use of our printables! We welcome your feedback and experiences! You can also share your experiences using the hashtag **#PrimarySinging** on your favorite social media channels.

Thank you for your support!