We Thank Thee O God for a Prophet Rebus


How to Play:

- Sing through We Thank Thee, O God, for a Prophet once before introducing the activity.
- Show the first Rebus puzzle. Ask the children to try to decode what they see. What lyrics does this word puzzle go with? Let's try it!
- Sing through either the entire verse or just the specific line you're focusing on.
- Ask the children to tell you what connections they see. What might the symbols represent. Can they decode the word puzzle?
- Continue working your way through the song decoding the 4 rebus puzzles for the verse you choose to work on.
- Ask the kids which one of the rebus puzzles is their favorite? Talk about that specific part of the song and the meaning behind it and how they can apply it to their own life.

Extension Activities:

- Shuffle all of the rebus cards so you pick one in a random order. Have the Primary children raise their hands while you sing through the song when they think you are at the right part of the song. When several (or most) of the hands are up, you can pause singing and say, let's check! Sign the previous line again and see if it's a match!
- Flip over one of the rebus puzzles and have the kids sing only the flipped over phrase. Help them visualize and picture those icons to help them remember the lyrics. Before flipping it back over, ask a child to tell you or come up and draw the hidden symbols! Now start again with a different puzzle.
- Divide the Primary into 2 or 4 groups. Assign them specific lines of the song.
 You could write their number on the whiteboard above their parts to sing!
 Then, switch it up and give them different parts to sing.
- Use the black and white rebus word puzzles and let the kids help add in some color!




























































Permissions & Use Policy

Thank you for downloading this printable. Your download grants license for the personal and church use of the individual purchaser. This license may also extend to other co-teachers, assistants, or others who may help and assist you in teaching this lesson. That means, you may purchase and print and utilize this printable as well as prepare this lesson as an activity for a substitute or with the help of an assistant. You may also share the printed resources with your immediate predecessor (the music leader who follows you) for use during the remainder of the current year's lesson plans.

Our digital files may not be further passed on, shared, distributed, or given out to any other individuals. In sharing the printed resources, the license does not continue to extend to those individuals for use beyond the continuation of use for which it was initially purchased for with a limited-use license.

Any additional music leaders, teachers, assistants, or other individuals who would like their own personal copy of the digital files and resources should obtain their own copy with license. Copies of all our resources can be found at <u>www.PrimarySinging.com</u>.

Copyright Protection

Copying any part of this work, sharing digital copies, distributing by print beyond the use permissions, or any other form of releasing this file is a violation of copyright law. Additionally, it is a violation of copyright law adapt or modify and share this digital work as your own creation when sourced from another person's copyrighted work.

We do encourage, and appreciate, sharing the direct link to our original resources and files with those who may be interested. You can additionally share how you used and adapted the files for your own use to inspire others for how they might choose to use these files within the acceptable use policies.

Help & Feedback

If you need any help or additional information on the acceptable use and policies of our digital files, you can reach out to us directly from the contact form or email address shared on our website <u>www.PrimarySinging.com</u>.

We would love to hear ideas on how to improve and additional ideas for use of our printables! We welcome your feedback and experiences! You can also share your experiences using the hashtag **#PrimarySinging** on your favorite social media channels.

Thank you for your support!