# **New Testament Reading Chart**

Keep track and stay on schedule with this colorful New Testament Reading Chart. Read the gospels together or read from beginning to end in order.

Find the full lesson plan, extension ideas, and song suggestions in the blog post here:

https://www.primarysinging.com/newtestament-reading-chart/

Do not share this file directly.

See our terms of use on the last page. If you'd like to share this printable, simply share the link to the post!

### **New Testament Reading Chart**

#### **Print Guide:**

- Page 2: Half-sheet Reading Chart Come, Follow Me Order
- Page 3: Half-sheet Reading Chart Gospels in Order
- Page 4: Bookmark Reading Chart Come, Follow Me Order
- Page 5: Bookmark Reading Chart Gospels in Order

#### **Using This Reading Chart:**

- I've created these printable charts with two formats the first follows the LDS Come, Follow Me curriculum and the second is to read the New Testament from start to finish in publication order.
- Each color represents a section of scriptures to read within your selected reading goal. It was designed to cover 12 months but can be easily grouped with several colors to meet a 4 month, 3, month, 4, week, 3 week, or other goals!
- The colors, in sequence, are red, orange, yellow, green, blue, purple, and then a repeat of these same 6 colors. So, for example:
  - Come Follow Me style: The first set of red dots is month 1: Matthew 1-4, Mark 1, Luke 1-5, and John 1. The second set of red dots is month 7: Acts
  - o Read in Order style: Read Matthew in January, then Mark in February.

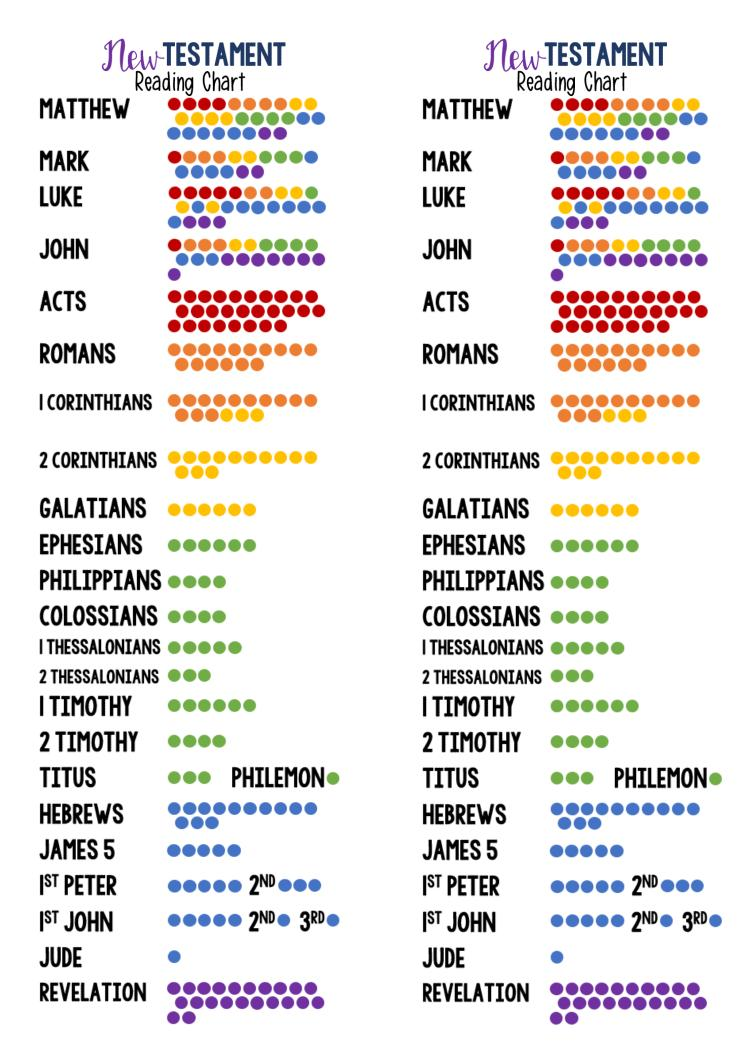
#### Come Follow Me style:

- I've followed the 2023 curriculum to create this bookmark. The readings and dates may shift slightly the next time New Testament comes around, but this should still be a relatively close and accurate guide.
- Keep in mind, some weeks of the year don't completely fall in a single month (the last of January's readings are also the 1<sup>st</sup> week of February's readings). To accommodate for that, I've added the readings to the first month to help even out the readings best except for October's which was a better divide to include with November's reading goal.
- For the weekly reading goals, you'll want to refer to the Come Follow Me manual. This
  reading chart will give you a very helpful year overview and monthly goals but doesn't
  distinguish each weekly reading.

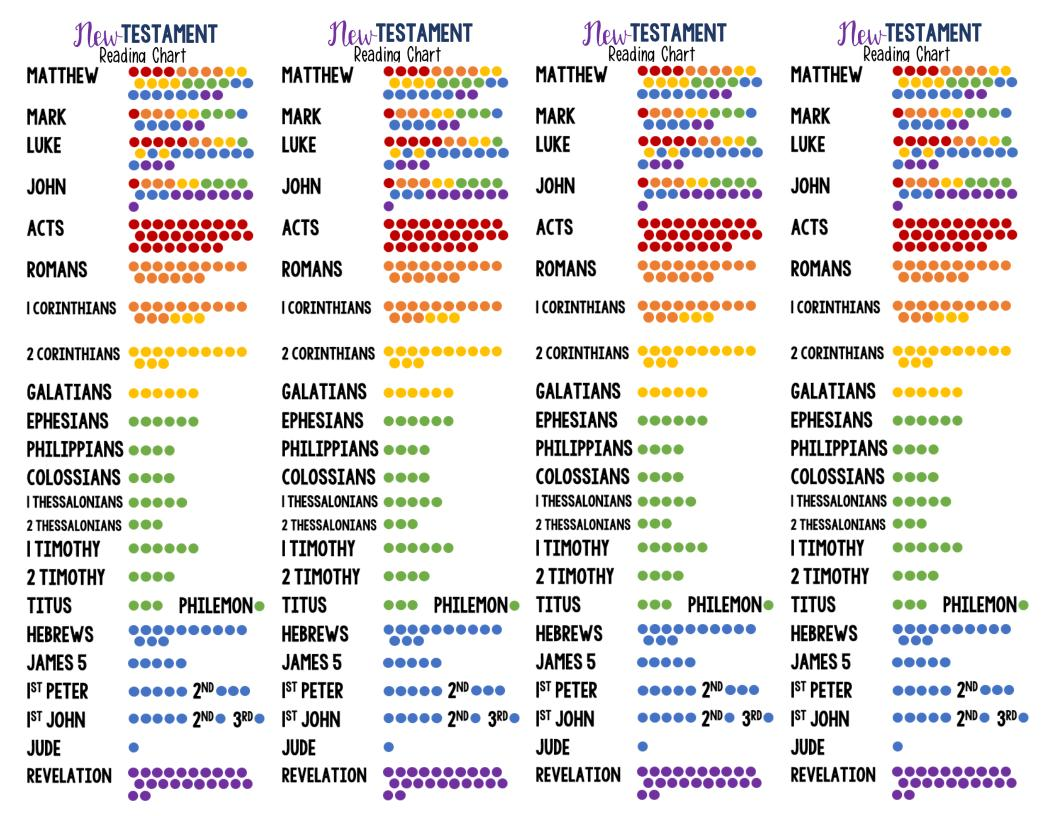
#### **Reading Goal:**


Each color represents one block of time, with the reading chart broken down into 12 distinct sections.

- **1 Year** Read 1<sup>st</sup> set of red dots in January (4 gospels or Matthew), Orange in February.
- **6 Months** 1<sup>st</sup> set of Red and Orange in month 1, then Yellow and Green, etc.
- **3 Months** Read the 1<sup>st</sup> set of Red, Orange, Yellow, and Green in month 1.
- **1 Month** Read through Matthew & Mark, then Luke & John, followed by Acts & Romans, then divide the remaining books across the last week and a half.



#### New-TESTAMENT New-TESTAMENT Reading Chart Reading Chart •••••• -----**MATTHEW** MATTHEW •••••• MARK •••••• •••••• MARK 00000 00000 ••••••• LUKE LUKE ..... 000000000 JOHN **JOHN** 000000000 -----•••••• •••••• ACTS ACTS •••••• •••••• 0000000 0000000 •••••• •••••• ROMANS ROMANS I CORINTHIANS -----I CORINTHIANS -----•••••• •••••• 2 CORINTHIANS 2 CORINTHIANS GALATTANS GALATTANS 00000 00000 **EPHESTANS EPHESTANS** 00000 00000 PHILIPPIANS •••• PHILIPPIANS •••• COLOSSIANS •••• COLOSSIANS •••• I THESSALONIANS I THESSALONIANS 2 THESSALONIANS •••• 2 THESSALONIANS •••• ITIMOTHY ITIMOTHY ••••• 00000 2 TIMOTHY 2 TIMOTHY 0000 0000 TITUS **PHILEMON** TITUS **PHILEMON** 000 000 •••••• •••••• **HEBREWS HEBREWS** 000 000 JAMES 5 JAMES 5 IST PETER ••••• 2<sup>ND</sup>••• IST PETER ••••• 2<sup>ND</sup>••• IST JOHN •••• 2ND 3RD • IST JOHN •••• 2ND • 3RD • JUDE JUDE •••••• ..... REVELATION REVELATION







## **Permissions & Use Policy**

Thank you for downloading this printable. Your download grants license for the personal and church use of the individual purchaser. This license may also extend to other co-teachers, assistants, or others who may help and assist you in teaching this lesson. That means, you may purchase and print and utilize this printable as well as prepare this lesson as an activity for a substitute or with the help of an assistant. You may also share the printed resources with your immediate predecessor (the music leader who follows you) for use during the remainder of the current year's lesson plans.

Our digital files may not be further passed on, shared, distributed, or given out to any other individuals. In sharing the printed resources, the license does not continue to extend to those individuals for use beyond the continuation of use for which it was initially purchased for with a limited-use license.

Any additional music leaders, teachers, assistants, or other individuals who would like their own personal copy of the digital files and resources should obtain their own copy with license. Copies of all our resources can be found at <a href="https://www.PrimarySinging.com">www.PrimarySinging.com</a>.

### **Copyright Protection**

Copying any part of this work, sharing digital copies, distributing by print beyond the use permissions, or any other form of releasing this file is a violation of copyright law. Additionally, it is a violation of copyright law adapt or modify and share this digital work as your own creation when sourced from another person's copyrighted work.

We do encourage, and appreciate, sharing the direct link to our original resources and files with those who may be interested. You can additionally share how you used and adapted the files for your own use to inspire others for how they might choose to use these files within the acceptable use policies.

## Help & Feedback

If you need any help or additional information on the acceptable use and policies of our digital files, you can reach out to us directly from the contact form or email address shared on our website www.PrimarySinging.com.

We would love to hear ideas on how to improve and additional ideas for use of our printables! We welcome your feedback and experiences! You can also share your experiences using the hashtag **#PrimarySinging** on your favorite social media channels.

Thank you for your support!